

Solving real-world challenges using no-code ML solutions

Aaron Chong Solutions Architect Amazon Web Services

27 May 2022



Agenda

- Machine Learning Overview & Challenges
- AWS Low-Code / No-Code ML Overview
- Amazon SageMaker Canvas Features
- Hands-on Lab
- Q&A



The reach of AI/ML is growing



Increased spending

"By 2021, global spending on AI and cognitive technologies will exceed \$50 billion"

IDC



From piloting to operationalizing

"By the end of 2024, 75% of enterprises will shift from piloting to operationalizing AI" Gartner



AI transformation

"57% said that AI would transform their organization in the next three years" Deloitte





What is it?



Artificial intelligence (AI)

Any technique that enables computers to mimic human intelligence using logic, if-then statements, and ML (including deep learning)



Machine Learning (ML)

Subset of AI that uses machines to search for patterns in data to build logic models automatically



Deep learning

Subset of ML composed of deeply multi-layered neural networks that perform tasks like speech and image recognition



Common Types of Machine Learning

Supervised Learning

- Classification (Is it a Cat or Dog?)
 - Customer churn prediction
 - Machine failure detection
 - Patient re-admission prediction

Unsupervised Learning Clustering (What is the grouping?) • Customer segmentation

Regression (How many? How much?)

- House price prediction
- Demand forecasting

Reinforcement Learning

Self-driving Car





Demystifying Machine Learning

Machine Learning is NOT...

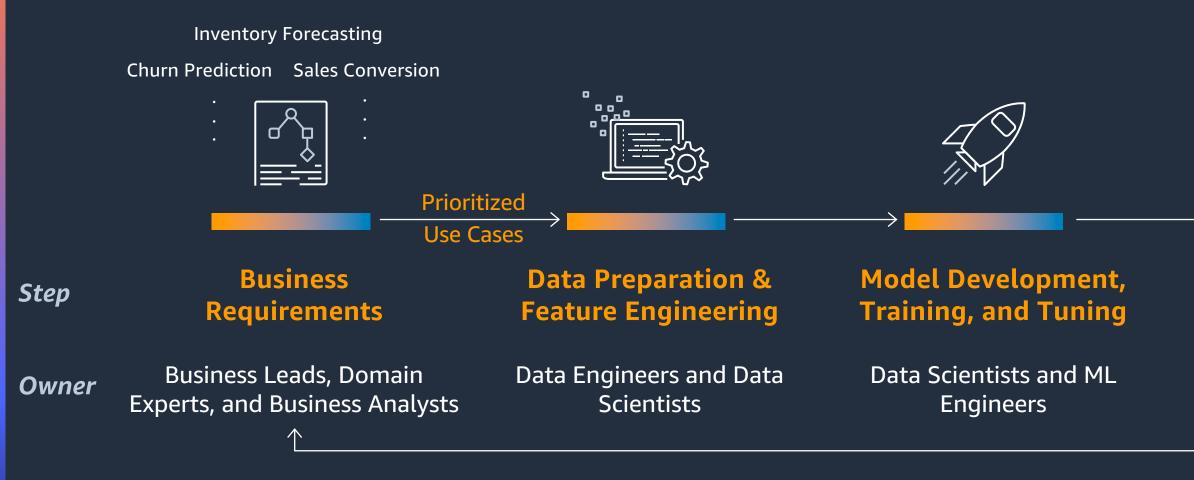
- Put garbage-in and getting knowledge out
- Perform good predictions without data modeling & feature engineering
- Replace business rules they augment them!

Machine Learning is

- Adapt based on recorded data
- Predict new data based on recorded data
- Extract hidden structure from the data



How ML Drives Value Creation Today



Usually takes from weeks to months

primarily solving for the prioritized use cases



Model Deployment & Monitoring

ML Engineers



Challenges Analysts Face in Building ML



Analysts lack deep ML expertise, and learning curve is steep

- Need to build understanding for ML concepts across data preparation, model development, and optimization
- Need expertise in choosing the right combination of feature engineering, type of model, and optimization technique
- Learning to write or decipher code is usually needed



- Analysts prefer to partner with data scientists in order to learn and build trust in the process, but data scientists time is limited and typically devoted to a few key ML projects
- Analysts need to be able to explain ML model predictions to business executives

Available no-code ML tools tend to lack transparency and have upfront fees



Many no-code ML options lack codelevel transparency making it difficult to inspect and productionalize models

The UX for analysts and data scientists tends to be the same, requiring analysts to know the ML concepts and jargon

Frequently, no-code ML tools come with licensing fees, so experimentation requires upfront investment



How Can You Scale ML Value Creation?



Expand Your ML Development Team

Grow your technical teams in proportion of your needs, **but** ML talent is in high demand







Enhance ML Team Productivity

Leverage low-code / no-code tools that make data science teams more productive

Enable data science teams to experiment faster with low-code / nocode Machine Learning capabilities



Democratize ML Innovation Enable more groups of people, including business analysts to build ML models

Empower business analysts to make smarter decisions with no-code Machine Learning with a dedicated easy-to-use workspace

the demand growth of any other emerging job role



AWS Offerings on Low-Code / No-Code ML

Amazon SageMaker Canvas

A dedicated no-code workspace for data analysts to generate ML-powered predictions

A visual point-and-click interface that allows analysts to generate accurate ML predictions on their own — without requiring any machine learning experience or having to write a single line of code.

Data Science Teams

Business

Teams

Amazon SageMaker Studio

A dedicated workspace for data engineers, data scientists and ML Ops teams to collaborate and bring ML to market faster

Data Wrangler

A faster, visual way to aggregate and prepare data for machine learning

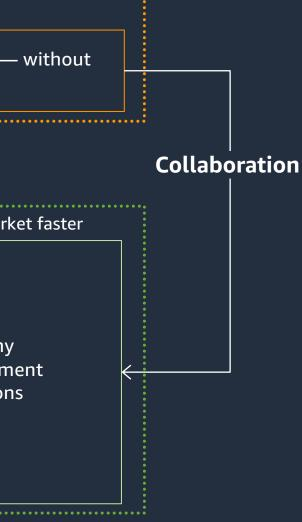
Autopilot

AutoML capability that automatically prepares your data, as well as builds, trains, and tunes the best machine learning models for your tabular and time-series datasets

JumpStart

Pre-built solutions and a model zoo of pre-trained and easily tunable state-of-the-art models for Computer Vision, and Natural Language Processing

Many deployment options





No ML experience required

Amazon SageMaker Canvas expands access to ML by providing business analysts with a visual point-and-click interface, allowing you to generate ML predictions on your own

esitvisn

Use Amazon SageMaker Canvas to prepare data for ML modeling and generate ML predictions



Can quickly connect to and access data from disparate sources



Leverages powerful AutoML technology to automatically train and build models based on your dataset



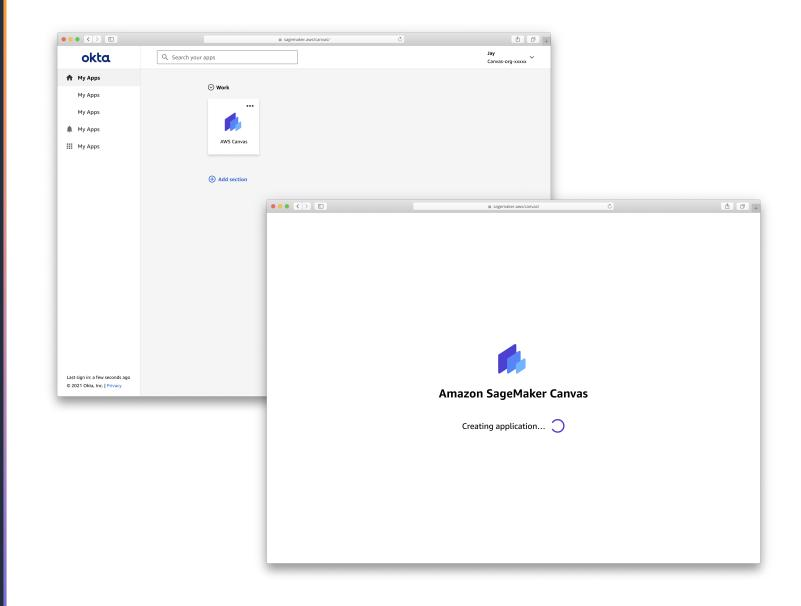
Identifies the best model based on your dataset to generate single or bulk predictions





Integrates with SageMaker Studio, making it easy to share models with data scientists

Self-service access to a businessfriendly tool for Machine Learning, outside of the AWS console



Combine datasets from various sources like local disk, Amazon S3, Amazon RedShift, and Snowflake

...with others coming soon

	agemaker.aws/canvas/
Import Data	
Upload 🕴 S3 🚦	Snowflake Crystal 1 :
Connection name C Context •	Autosaved 8/9/21 at 11:34 AM
Search	
T database1	
T database2	
T database3	Hable1.csv
T database4	
schema1	
▼ 📰 schema2	
🖽 table1	

Import preview

9.99	Southwest	23	Cotton	27
9.99	Southwest	23	Silk	35
9.99	Southwest	23	Silk	32
9.99	Southwest	23	Silk	32
9.99	Southwest	23	Cotton	30
9.	99	99 Southwest 99 Southwest	Southwest 23 99 Southwest 23 91 Southwest 23	Southwest 23 Silk 99 Southwest 23 Silk 91 Southwest 23 Silk

Previewing the first 100 rows

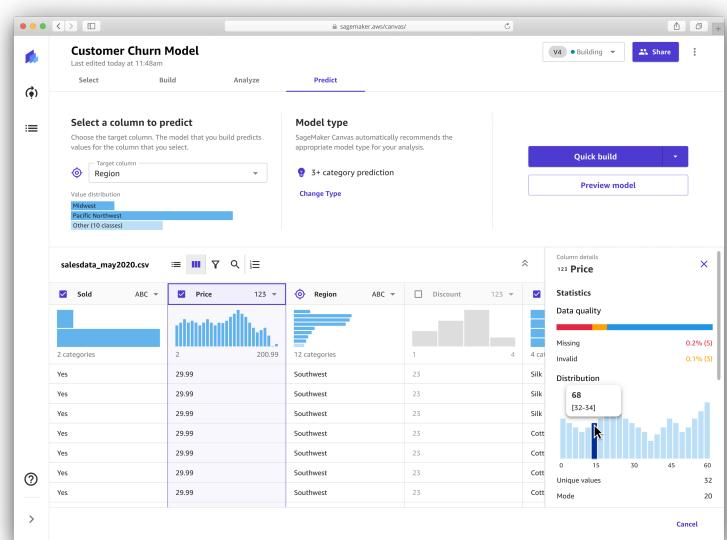
					4	5)					 	 	 	 	 					≏		ð		
_		_		_	0	2														<u> </u>		,	_	+
																						\times	<	
																•	۵	h	C 01	1116	ecti	ion		
																	~	iu.			.ce	011		
																	c		1	-			-	
																	1	E	dit	in	ŝ	۱		
				_										_										
	_																							
-•	D	•	-•		▦	t	ab	le?	2.0	SV														

Show dropped columns

Close

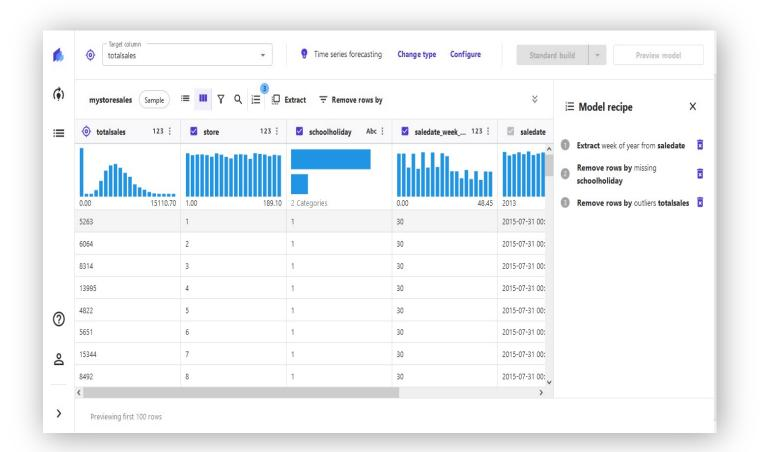
Import da

Quickly understand and prepare your data via a visual interface

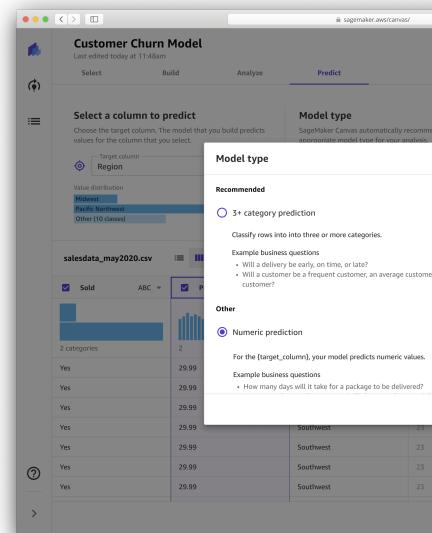


	C			Ø +
		V4 • Building 👻 Si	nare	• • •
ds the			-	
		Quick build		
		Preview model		

Transform and enrich your data by filtering values and extracting insights to add domain knowledge and improve model accuracy.

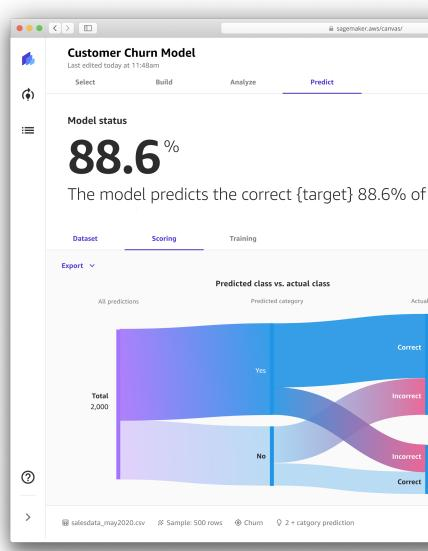


Automatically build an accurate ML model for your dataset



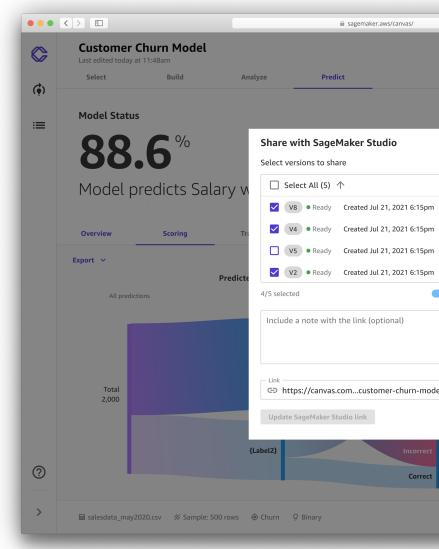
	Ċ			0+
		V4 • Building •	🕰 Share	:
ds the				
	×	Quick build	Ŧ	
	_	Preview model		
	•			
or an infrequent		Column details 123 Price Statistics		×
		Data quality		
	-	Missing	0	.2% (5)
		Invalid		.1% (3)
		Distribution		
Cancel Chang	ge type Cott Cott	[32-34]		
	Cott	0 15 30 Unique values	45	60 32
	Cott	Mode		20
			Cane	cel

Get the first ML model in minutes. **Review advanced** metrics and feature importance to understand and explain predictions.



	<u>د</u>	+
	V4 • Building 👻 👫 Share	
	Predict	
the time.	i	
	Scoring insights Advanced metrics	
l category	If the model predicts yes, it is correct 75% of the time.	
Yes {#}	For the values that are yes in the dataset, the model predicted 75% of them to be yes.	
No {#}		
	Cancel	

Easily share your models with data scientists to get feedback



Ċ	▲ □ +
	V4 • Building • 🗶 Share 🚦
×	Predict
	Send for Review
	ng Insights Advanced Metrics
Show sharable versions only	time this model predicts {Label1}, correct 75% of the time. ①
el Copy Link	all the actually {Label1}, the model dicted only 75% of them to be bel1}. ①
No {#}	
	Close Predict

Run what-if scenarios, or get predictions on an entire dataset

• <				🔒 sagemaker.	aws/canvas/	Ċ	
•	Customer Chu Last edited today at 11:					V4 • Buildi	ng 🔻 Share
	Select	Build	Analyze	Predict			
	Due diet te veret v						
	Predict target v	alues					
	Batch prediction	Single prediction					
	Modify values to calcula	ate target column in real	time.				
	Filter columns						
	Column	Column imp	oact	Value	🕙 Reset all	to average Churn prediction	🖻 Сору
	Contract		61.3% Abc	Two year	~	No	
	OnlineSecurity			Month-to-month			
	TechSupport			One year		Average probability	New probability
	InternetService	_		Fiber optic	-	No	71.5% (i
	PaymentMethod	_		Electronic check	▼ ④		
	OnlineBackup	_		No	•	Yes	28.5% (i
	DeviceProtection	_		Yes	•		
				104.8	•		
	MonthlyCharges						
1	MonthlyCharges PaperlessBilling	_		Yes	•		

SageMaker Canvas Use Cases

VAST ARRAY OF USE CASES ACROSS DIFFERENT BUSINESS FUNCTIONS, OR VERTICALS



Sales and Marketing

- Sales conversion
- 2. Sales forecasting
- Propensity to churn 3.
- Customer lifetime value prediction
- Marketing mix modeling 5.



Finance and Accounting

- Credit risk scoring
- 2. Delayed payments prediction
- Fraud detection 3.
- Portfolio optimization 4.
- **5.** Account payables automation



- **Demand forecasting**
- 2.
- Delivery time forecasting 3.
- **Predictive Maintenance**

Operations and Logistics

Inventory planning and scheduling

and many more...



SageMaker Canvas Pricing Model

https://aws.amazon.com/sagemaker/canvas/pricing/

Session charges

\$1.9 per hour

You pay based on the number of hours for which SageMaker Canvas is used or logged into. A session starts when you launch the SageMaker Canvas application, and ends when you log out (user logs out from inside the interface).

Training charges

You pay based on the number of cells of training data provided to train each model. Multiply your number of columns by your number of rows in your dataset and this will equal your number of cells. For example, if your dataset has 100 columns and 10,000 rows, your number of cells would equal (100 * 10,000), or 1 million.

Number of cells	Price	The Amazon Sage
First 10M cells	\$30 per million cells	provides a 2-mont
Next 90M cells	\$15 per million cells	includes interactiv 750 hours/month,
Over 100M cells	\$7 per million cells	creation requests/
		1M cells/model cre

For example, when running a modeling job with a dataset of 25.5 million cells, the training charges would be based on \$30/M x first 10M cells (\$300) and \$15/M x next 16M cells (\$240) for a total of \$540.



eMaker Canvas Free Tier oth free tier, which ve session hours up to , and up to 10 model s/month, each with up to reation requests.

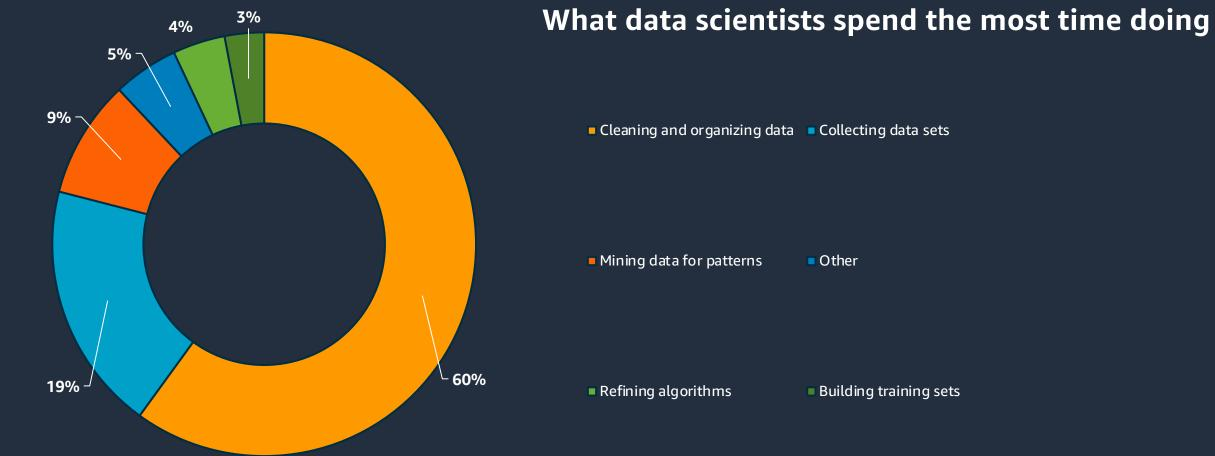
Amazon SageMaker brings tools for every step of the ML lifecycle under one unified visual user interface



Manage and monitor Manage edge devices



80% of time spent on data prep

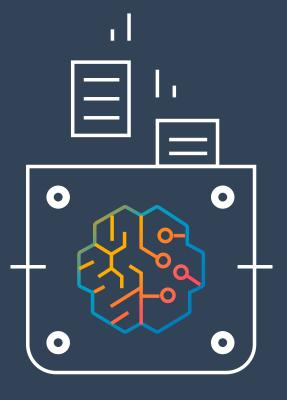


Source: Forbes survey of 80 data scientists, March 2016



Amazon SageMaker Data Wrangler

The fastest and easiest way to prepare data for machine learning



Quickly select and query data

4	mazon SageMaker Studio File Edit View Run Kern	el Tabs Settings Help	Feedba
	+ 🗆 🗢 G	Untitled X	
	1 /		
	/asws_sagemaker_studio/mohave/datasets	Import Prepare Analyze Export	
	Name 👻 Last Modified 👻	Import data	
	test-aws-dataset 2 hours ago nadiak-list-v2.csv 25 minutes ago	Select one of the following data sources.	
۲	names-staff.csv 7 hours ago		
	End of the list	Connected sources	
*		Amazon 53 Default User Amazon Redshift Default User Default User	
₽			
윪		Add data connection	
≡			
B			

Write queries for data sources before importing data over to SageMaker Data Wrangler

Import data in various file formats, such as CSV files, parquet files, and database tables directly into Amazon SageMaker

Select data from Amazon Athena, Amazon Redshift, AWS Lake Formation, Amazon S3, and features from SageMaker Feature Store



Easily transform data

Transform your data without writing a single line of code using pre-configured data transforms

Preconfigured data transforms include convert column type, rename column, and delete column

Author custom transforms in PySpark, SQL, and Pandas

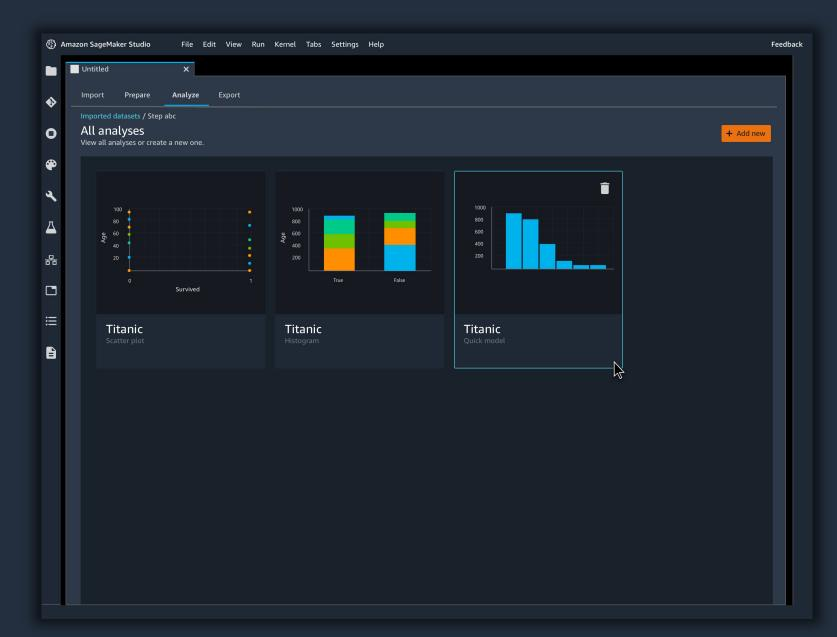
Detect bias and identify dataset imbalance with SageMaker Clarify

Ir	nport Prepare Analyze	Export					
	ata flow / S3-072320-campaignMovieSp	ocials c					
S	3-072320-campaignMov	vieSp	ecials.csv				
-							
	String App	-	String Category –	Decimal Rating 🛛 🗢	Integer Reviews –	String Size -	
II -	Photo Editor Coloring bookCamera &		ART_AND_DESIGN	4.1	159	19M	
	Coloring book moana		ART_AND_DESIGN	3.9	967	14M	
	U Launcher Lite		ART_AND_DESIGN	4.7	87510	8.7M	
	Themes, Hide Apps		 ART_AND_DESIGN	4.5	215644	25M	
	Sketch - Draw & Paint		ART_AND_DESIGN	4.3	967	2.8M	
	Pixel Draw - Number Art Coloring Book		ART_AND_DESIGN	4.4	167	5.6M	
	Paper flowers instructions		ART_AND_DESIGN	3.8	178	19M	
	Smoke Effect Photo Maker - Smoke		ART_AND_DESIGN	4.1	36815	29M	
	Editor		ART_AND_DESIGN	4.4	13791	33M	
	Infinite Painter		ART_AND_DESIGN	4.7	121	3.1M	
	Garden Coloring Book		ART_AND_DESIGN	4.4	13880	28M	
	Kids Paint Free - Drawing Fun		ART_AND_DESIGN	4.4	8788	12M	
	Text on Photo - Fonteee		ART_AND_DESIGN	4.2	44829	20M	
	Name Art Photo Editor - Focus n Filters		ART_AND_DESIGN	4.6	4326	21M	
	Tattoo Name On My Photo Editor		ART_AND_DESIGN	4.4	1518	37M	
	Mandala Coloring Book		ART_AND_DESIGN	3.2		2.7M	
	3D Color Pixel by Number - Sandbox		ART_AND_DESIGN	4.7	3632	5.5M	
	Art Coloring		ART_AND_DESIGN	4.5	27	17M	
	Learn To Draw Kawaii Characters		ART_AND_DESIGN	4.3	194216	39M	
	Photo Designer - Write your name with		ART_AND_DESIGN	4.6	224399	31M	
	shapes		ART_AND_DESIGN	4.2	450	14M	
	350 Diy Room Decor Ideas		ART_AND_DESIGN	4.6	4.6	10M	
	FlipaClip - Cartoon animation				4		

	Fee
A Back to data flow	
TRANSFORMS Learn more about transforms.	
Add	Previous steps (5)
Suggested transformers	
> Find-Replace	
> Rename column	
> Replace rare	
> Impute missing categorica	ι
> Impute missing numeric	
> Tokenizer	
> TF-IDF text embedding	
> Ordinal encode	
> Onehot encode	
> Drop column	
> Duplicate column	
> Flatten vector	
> Split by delimiter	
> Type conversion	
✓ Custom transform	
PySpark 🗢	
Clear	Preview Add



Understand your data visually



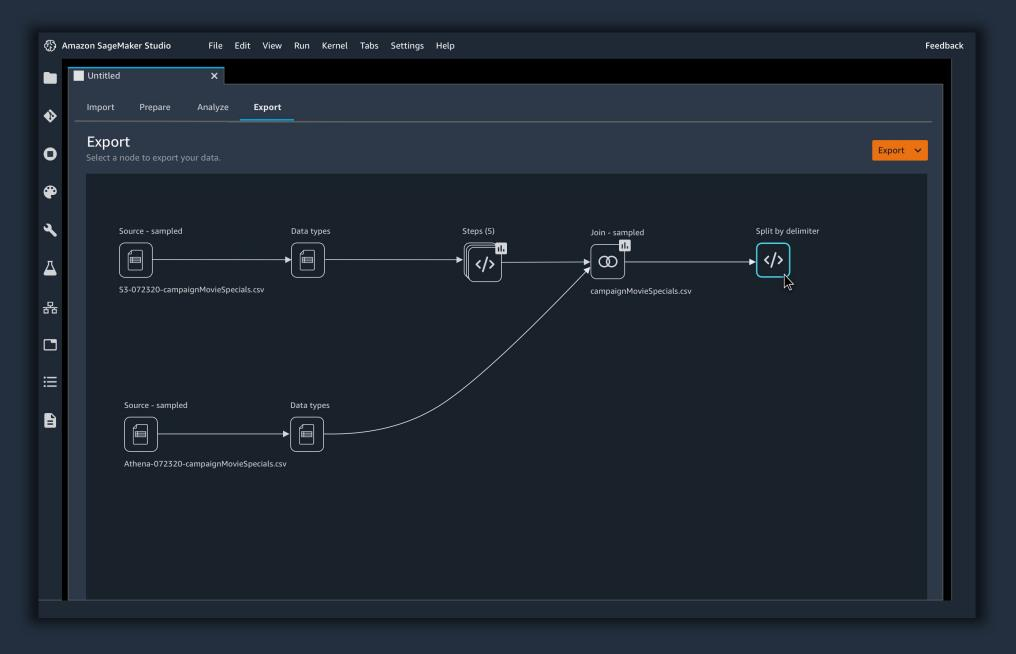
Intuitively understand your data with a set of pre-configured visualization templates

Preconfigured visualization templates include histograms, scatter plots, box and whisker plots, line plots, and bar charts

Interactively create and edit your own visualizations so you can quickly detect outliers or extreme values



Deploy data preparation workflows into production



Export data preparation workflows to a notebook or Python code

Integrate your workflow with SageMaker Pipelines to automate model deployment and management

Publish created features to SageMaker Feature Store for reuse and syndication across teams and projects



Amazon SageMaker Autopilot

Automatic model creation with full visibility and control









and specify target prediction

Quick to start

Get ML models with feature engineering and model tuning automatically done

Provide your data in a tabular form

Visibility and control Get notebooks for your models with source code



Recommendations and optimization Get a leaderboard and continue to improve your model





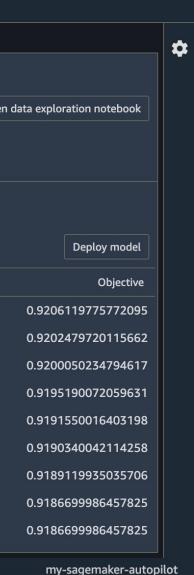
AutoML with Amazon SageMaker Autopilot

- 1. Upload the dataset to Amazon S3
- 2. Configure the AutoML job
 - Location of dataset \bullet
 - **Completion criteria** \bullet
- 3. Launch the job
- 4. View the list of candidates and the auto-generated notebooks
- 5. Deploy the best candidate to a real-time endpoint, or use batch transform



Use Amazon SageMaker Autopilot to automatically train and tune the best machine learning models

aws	File Edit View Run	Kernel Git Tabs	Settings Help									
	+ 🖬 🛓	C ♦⁺	sagemaker_automl_direct_n	n; 🗙 🛞 my-sagemaker-autopil	Deploy mode	loy model X						
	/ automl-preview /		с									
	Name 🔺	Last Modified					Open candidate generatio					
	bank-additional	12 hours ago	EXPERIMENT: MY-SAGEMAKEF	R-AUTOPILOT			open candidate generatio	n notebook Op				
	🖿 model	12 hours ago										
	• 📃 sagemaker_auto	3 hours ago	Trials Job profile									
æ			TRIALS									
عر	0 row selected											
			Trial name	Status	Start time		End time	•				
Ä			my-sagemaker-tuning-job									
			my-sagemaker-tuning-job	Completed	9 hours ago							
			my-sagemaker-tuning-job	Completed	7 hours ago							
			my-sagemaker-tuning-job	Completed	7 hours ago							
			my-sagemaker-tuning-job	Completed	9 hours ago							
			my-sagemaker-tuning-job		7 hours ago							
≣			my-sagemaker-tuning-job		8 hours ago							
			my-sagemaker-tuning-job		8 hours ago							
25 B												
			my-sagemaker-tuning-job	Completed	8 hours ago							
0	<mark>s_</mark> 1 @:											





Use Amazon SageMaker Autopilot for data exploration

Dataset exploration notebook

- Dataset statistics ulletrow-wise and column-wise
- Suggested remedies • for common dataset problems

Dataset Sample

The following table is a random sample of 10 rows from the training dataset. For ease of presentation, we are only showing 20 of the 21 columns of the dataset.

Suggested Action Items

 Verify the input headers correctly align with the columns of the dataset sample. If they are incorrect, update the header names of your input dataset in Amazon Simple Storage Service (Amazon S3).

	State	Account Length	Area Code	Phone	int'i Plan	VMail Plan	VMail Message	Day Mins	Day Calls	Day Charge	 Eve Calls	Eve Charge	-	Night Calls	Night Charge	Intl Mins	Inti Calls
0	со	76	408	412- 4185	no	yes	26	214.6	110	36.48	87	17.44	134.6	140	6.06	8.1	2
1	NY	104	415	391- 1793	no	yes	26	189.1	112	32.15	97	15.15	199.3	104	8.97	11.1	4
2	KY	122	408	392- 1616	no	yes	27	253.7	84	43.13	109	19.48	190.5	123	8.57	9.2	5
3	NH	67	415	355- 1113	no	yes	40	104.9	65	17.83	93	18.39	217.4	128	9.78	9.6	9
4	WI	153	510	349- 3112	no	no	0	159.5	103	27.12	90	23.42	176.7	126	7.95	10.1	2
5	NH	146	510	345- 2319	no	no	0	115.6	77	19.65	100	18.16	218.4	72	9.83	10.7	6
6	wv	63	510	328- 9797	no	no	0	261.8	69	44.51	135	20.83	202.1	94	9.09	14.7	4
7	NH	90	408	393- 7322	no	no	0	140.2	97	23.83	102	18.18	120.0	126	5.4	7.1	2



Use Amazon SageMaker Autopilot for model candidates

Fully runnable model candidate notebook

- Data transformers ullet
- Featurization techniques ulletapplied
- Override points ullet
 - Algorithms considered
 - Evaluation metric
 - Hyperparameter ranges
 - Model search strategy
 - Instances use

The SageMaker Autopilot Job has analyzed the dataset and has generated 10 machine learning pipeline(s) that use 2 algorithm(s) Each pipeline contains a set of feature transformers and an algorithm.

Available Knobs

- 1. The resource configuration: instance type & count
- 2. Select candidate pipeline definitions by cells
- 3. The linked data transformation script can be reviewed and updated. Please refer to the README.md for detailed customization instructions.

dpp0-xgboost: This data transformation strategy first transforms 'numeric' features using RobustImputer (converts missing values to nan), 'categorical' features using ThresholdOneHotEncoder, 'text' features using MultiColumnTfidfVectorizer. It merges all the generated features and applies RobustStandardScaler. The transformed data will be used to tune a xgboost model. Here is the definition:

```
[ ]: automl_interactive_runner.select_candidate({
                       ": {
                              config": {
                          irce_config": {
                            ": True.
                                     "application/x-recordio-protobuf",
                           : True
```



SageMaker JumpStart

Easily and quickly bring machine learning applications to market

15+ pre-built solutions for common ML use cases

Solutions can be used out-of-the-box or can be customized for a specific business problem

Accelerate time to deploy over 150 open source models

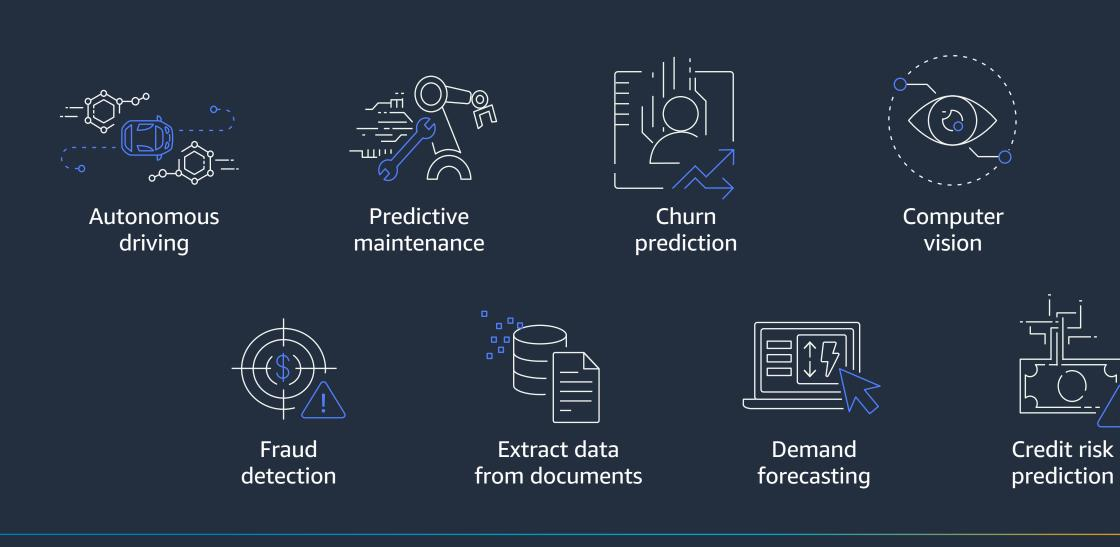
Use one-click deployable ML models and algorithms from popular model zoos

Get started with just a few clicks

Easily bring ML applications to market using pre-built solutions, ML models, and algorithms from popular model zoos, and getting started content



SageMaker JumpStart Use cases





Personalized recommendations





Amazon SageMaker JumpStart pre-built solutions



Predictive Maintenance

Predictive maintenance for manufacturing > Predictive maintenance for vehicle fleets >



Credit Risk Prediction Explain credit decisions >



Autonomous Driving Visual perception with active learning >



Demand Forecasting Demand forecasting with deep learning >



Extract & Analyze Data from Documents

Document summarization, entity, and relationship extraction >

Handwriting recognition >

Filling in missing values in tabular records >

Differential privacy for sentiment classification >



Personalized Recommendations

Entity resolution in identity graphs > <u>Purchase modeling ></u>



Fraud Detection

Detect malicious users and transactions > Fraud detection in financial transactions using deep graph library >



Computer Vision

Product defect detection in images >



Churn Prediction Churn prediction with text >

Learn more about solutions:

https://aws.amazon.com/sagemaker/getting-started/

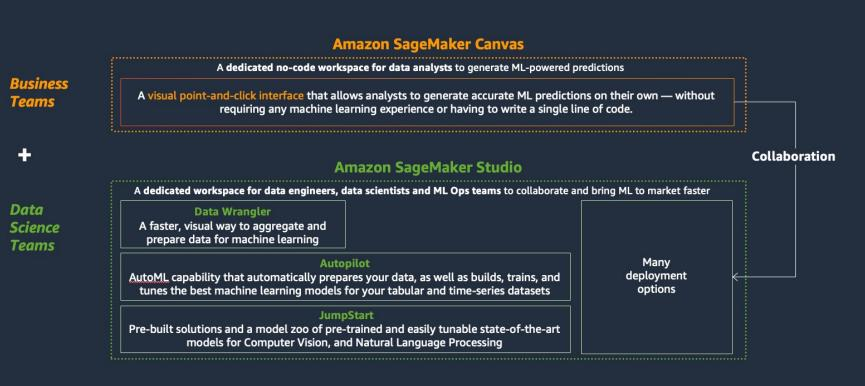








Benefits with AWS Low-Code / No-Code ML



Analysts / Business Teams:

- Get access to a very easy to use no-code environment and get ML-powered predictions without knowing ML, or how to code completely on their own
- using the collaboration between Canvas and Studio

Data Science Teams:

- Do exploratory analyses and build feature engineering pipelines very fast leveraging Data Wrangler's easy to use visual interface that entails 300+ transformations
- Explore 100s of ML pipelines automatically and use the code Autopilot produced in a white-box fashion
- Leverage powerful solutions and models as-is or can fine-tune them for their needs with JumpStart

Low-Code / No-Code ML empowers companies to scale their ML value creation from months to actually hours

• Increase trust, as well productionalize models they built





Break – 5 minutes

© 2022, Amazon Web Services, Inc. or its Affiliates.



Hands-on Lab – Marketing Churn

Binary Classification

© 2022, Amazon Web Services, Inc. or its Affiliates.



Introduction

Direct marketing, through mail, email, phone, etc., is a common tactic to acquire customers. Because resources and a customer's attention are limited, the goal is to only target the subset of prospects who are likely to engage with a specific offer. In the following lab, we will train a model which can be used to predict if a customer will enroll for a term deposit at a bank, after one or more phone calls.

Predicting those potential customers based on readily available information like demographics, past interactions, and environmental factors is a common machine learning problem. You can imagine that this task would readily translate to marketing lead prioritization in your own organization.



Dataset Overview

- We have a little over 40K customer records, and 20 features for each customer
- The features are mixed; some numeric, some categorical

Specifics on each of the features:

Demographics:

- age : Customer's age (numeric) ٠
- job : Type of job (categorical: 'admin.', 'services', ...) ٠
- marital : Marital status (categorical: 'married', 'single', ...) ٠
- education : Level of education (categorical: 'basic.4y', 'high.school', ...)

Past customer events:

- default : Has credit in default? (categorical: 'no', 'unknown', ...) ٠
- housing : Has housing loan? (categorical: 'no', 'yes', ...) ٠
- loan : Has personal loan? (categorical: 'no', 'yes', ...)



Past direct marketing contacts:

- contact : Contact communication type (categorical: 'cellular', 'telephone', ...)
- month : Last contact month of year (categorical: 'may', 'nov', ...)
- day_of_week : Last contact day of the week (categorical: 'mon', 'fri', ...)
- duration : Last contact duration, in seconds (numeric). Important note: If duration = 0 then y = 'no'.

Campaign information:

- campaign : Number of contacts performed during this campaign and for this client (numeric, includes last contact)
- pdays : Number of days that passed by after the client was last contacted from a previous campaign (numeric)
- previous : Number of contacts performed before this campaign and for this client (numeric)
- poutcome : Outcome of the previous marketing campaign (categorical: 'nonexistent','success', ...)

External environment factors:

- emp.var.rate : Employment variation rate quarterly indicator (numeric)
- cons.price.idx : Consumer price index monthly indicator (numeric)
- cons.conf.idx : Consumer confidence index monthly indicator (numeric)
- euribor3m : Euribor 3 month rate daily indicator (numeric)
- nr.employed : Number of employees quarterly indicator (numeric)

Target variable:

y : Has the client subscribed a term deposit? (binary: 'yes','no')

ntact) c)



Our goal

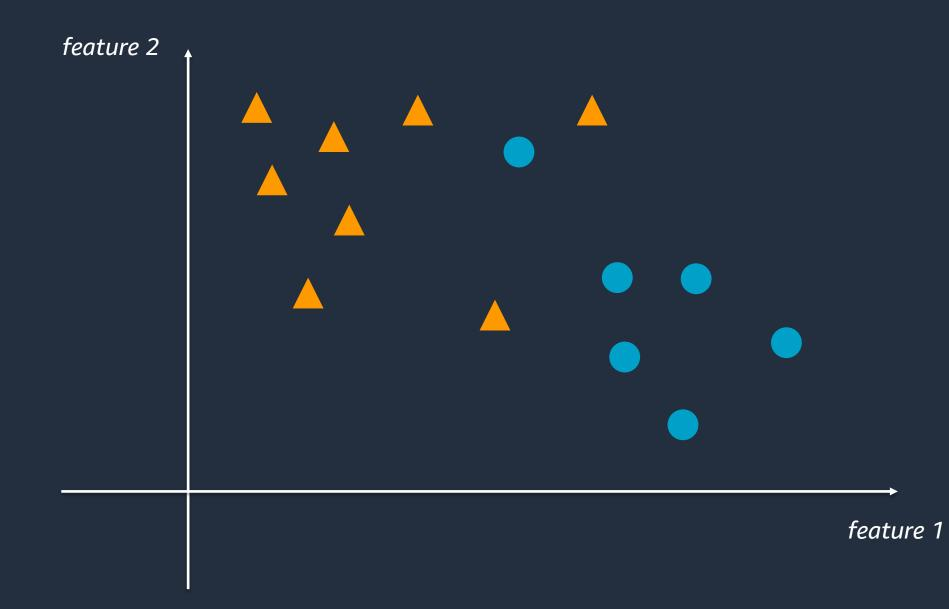
Predict if customer will engage on the offer (y == yes) or not (y == no)

	age	job	marital	education	default	housing	loan	contact	month	day_of_week	duration	campaign	pdays	previous	poutcome	emp.var.rate	cons.price.idx	cons.conf.idx	euribor3m	nr.employed	У
0	56	housemaid	married	basic.4y	no	по	no	telephone	may	mon	261	1	999	0	nonexistent	1.1	93.994	-36.4	4.857	5191.0	no
1	57	services	married	high.school	unknown	no	no	telephone	may	mon	149	1	999	0	nonexistent	1.1	93.994	-36.4	4.857	5191.0	no
2	37	services	married	high.school	no	yes	no	telephone	may	mon	226	1	999	0	nonexistent	1.1	93.994	-36.4	4.857	5191.0	no
3	40	admin.	married	basic.6y	no	no	no	telephone	may	mon	151	1	999	0	nonexistent	1.1	93.994	-36.4	4.857	5191.0	no
4	56	services	married	high.school	no	no	yes	telephone	may	mon	307	1	999	0	nonexistent	1.1	93.994	-36.4	4.857	5191.0	no
												· · · ·									
41183	73	retired	married	professional.course	no	yes	no	cellular	nov	fri	334	1	999	0	nonexistent	-1.1	94.767	-50.8	1.028	4963.6	yes
41184	46	blue-collar	married	professional.course	no	no	no	cellular	nov	fri	383	1	999	0	nonexistent	-1.1	94.767	-50.8	1.028	4963.6	no
41185	56	retired	married	university.degree	no	yes	no	cellular	nov	fri	189	2	999	0	nonexistent	-1.1	94.767	-50.8	1.028	4963.6	no
41186	44	technician	married	professional.course	no	no	no	cellular	nov	fri	442	1	999	0	nonexistent	-1.1	94.767	-50.8	1.028	4963.6	yes
41187	74	retired	married	professional.course	no	yes	no	cellular	nov	fri	239	3	999	1	failure	-1.1	94.767	-50.8	1.028	4963.6	no

41188 rows × 21 columns



Problem Type: Binary Classification

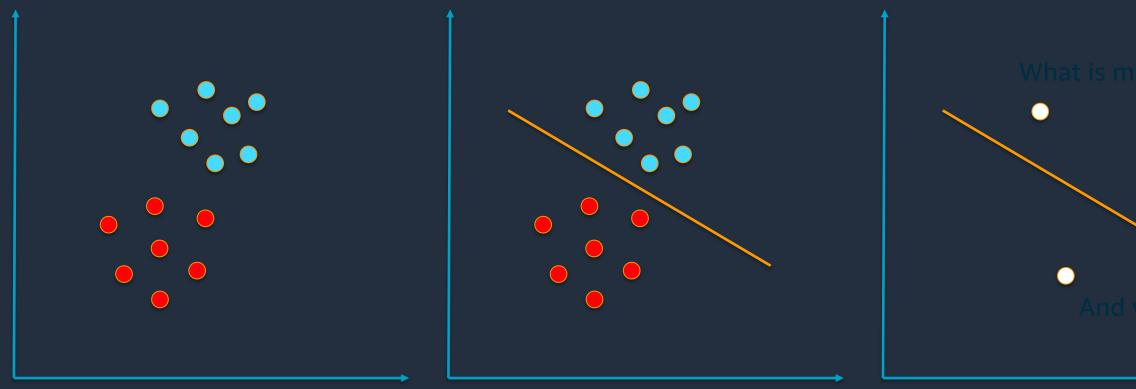






Importance of good training data

ML Model is a function to split the data points



Historical Data

Model Building

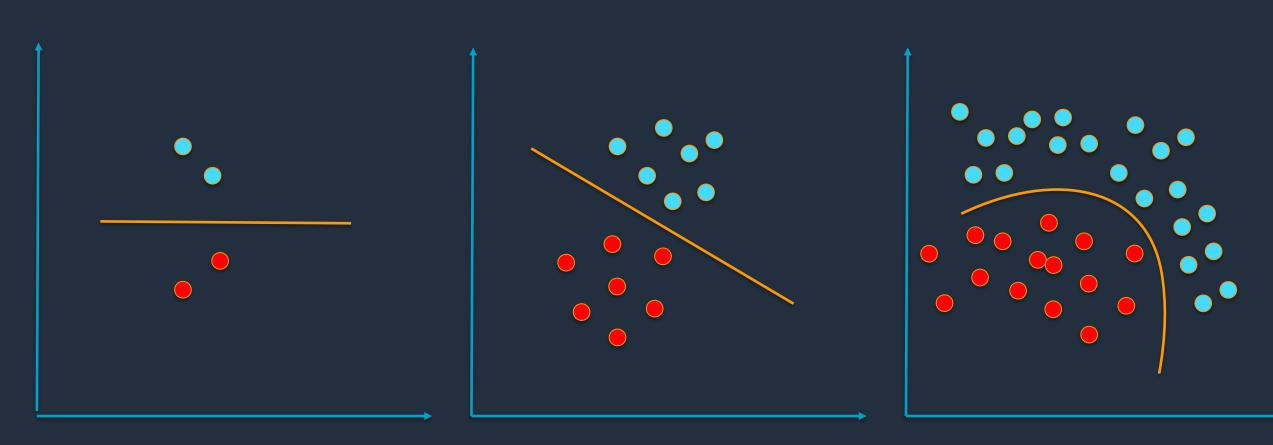
Prediction







Why is more data better?



Less Data

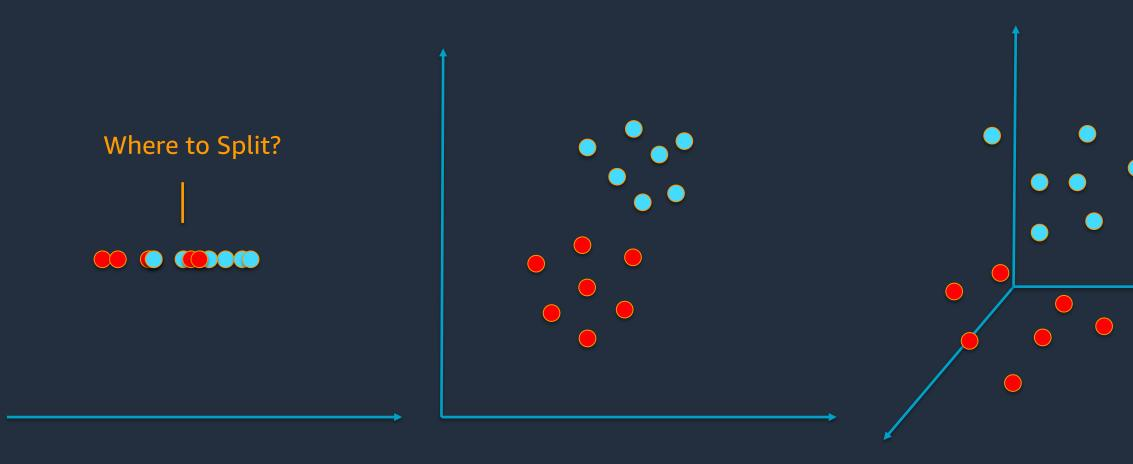
More Data

Even More Data





Why are more attributes better?



Less Attributes

More Attributes

Even More Attributes





Solving the problem with SageMaker Canvas

Build your first model in 4 simple steps.

) Select data

Add or import data from different sources.



(1

Build model

Select a column to predict and build your model.



Analyze results

View insights from your prediction model such as accuracy and column impact.



Generate predictions

Make predictions and collaborate with machine learning experts in your organization.





Continue \rightarrow

 \times

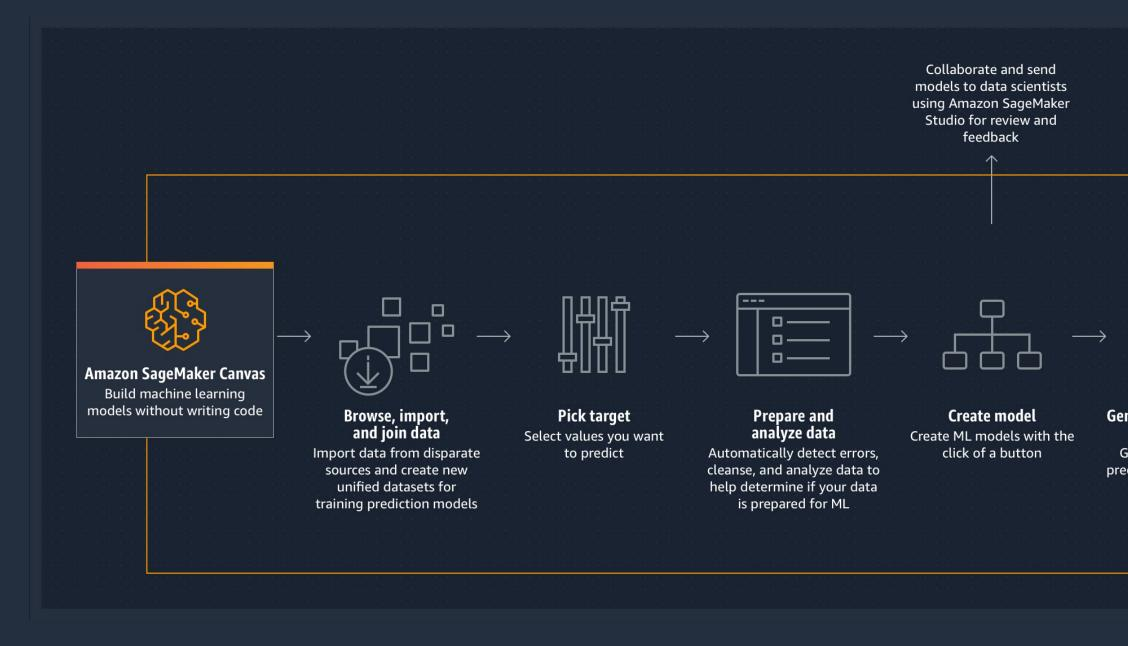


Summary

© 2022 , Amazon Web Services, Inc. or its Affiliates



Amazon SageMaker Canvas: No-code ML

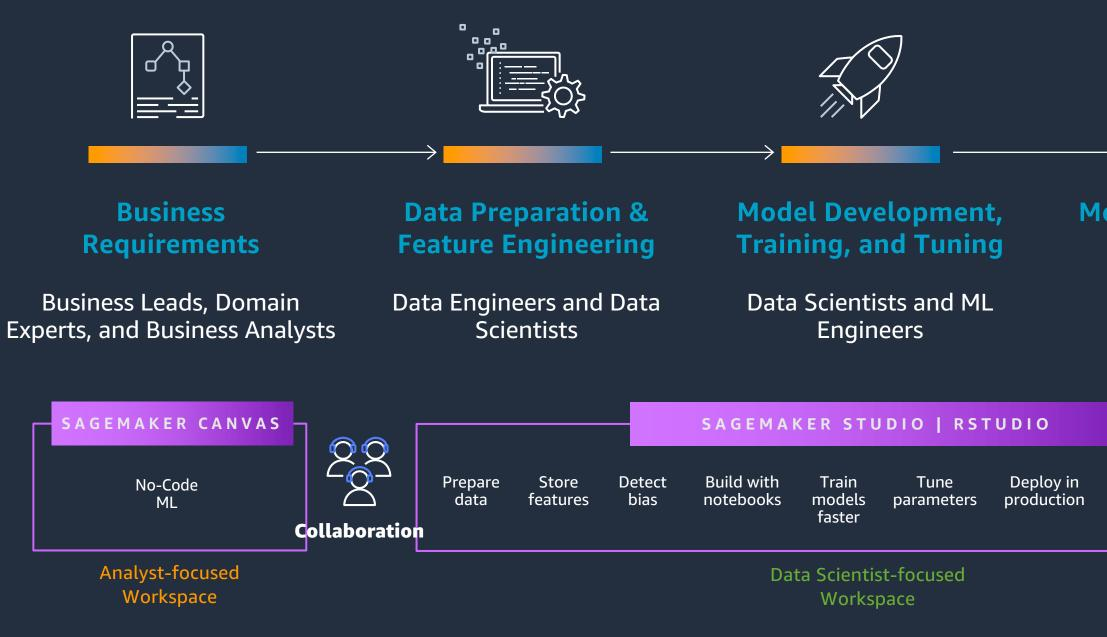






ML Value Creation From Months to Hours

WITH A TAILOR-MADE WORKSPACE FOR ANALYSTS AND A TAILOR-MADE WORKSPACE FOR DATA SCIENTISTS





Model Deployment & Monitoring

ML Ops Engineers

Explain predictions

Manage and monitor



Getting Started and Documentation

SCALE ML VALUE CREATION

Business Executives

Scale your ML efforts by offering your business teams a way to build ML with no code **BUILD ML WITH NO CODE**

Business Analysts & Domain Experts

Learn how to use Canvas and start building ML-powered predictions with no code

ENABLE COLLABORATION

enable collaboration

http://aws.amazon.com/sagemaker/canvas

Platform Admins

Onboard analysts in Canvas and data scientists in Studio to





Additional Resources

Want to test on your own?

SageMaker Canvas provides a Free Tier for two months:

- Interactive sessions up to 750 hours/month
- Up to 10 model creation requests/month, each with up to 1M cells/model

Want to know more about Low-Code/No-Code ML at AWS?

Amazon SageMaker JumpStart https://aws.amazon.com/sagemaker/jumpstart/

Amazon SageMaker Data Wrangler https://aws.amazon.com/sagemaker/data-wrangler/

Amazon SageMaker <u>AutoPilot</u> https://aws.amazon.com/sagemaker/autopilot/



AWS Event Survey



Thank You

Appreciate your feedback! Please help to fill in the survey ③

Aaron Chong aachong@amazon.com https://www.linkedin.com/in/aaronchong888/

© 2022, Amazon Web Services, Inc. or its Affiliates.

https://bit.ly/39QQ1ux

